

## **Inspection Report**

## **Wiregrass Auction Group**

#### **Property Address:**

1217 Pine Park Rd. Cairo Ga 39828



## **South Georgia Home Inspections**

Eric House 5355 Salem Rd Boston Ga 31626





## **Table of Contents**

Cover Page	<u>0</u>
Table of Contents	0
Intro Page	0
1 Roofing	5
2 Exterior	6
3 Garage	10
4 Interiors	
5 Structural Components	14
6 Plumbing System	21
7 Electrical System	23
8 Heating / Central Air Conditioning	24
9 Insulation and Ventilation	25
10 Built-In Kitchen Appliances	26
General Summary	0
Invoice	0
Agreement	0

<b>Date:</b> 3/12/2025	Time:	Report ID:
Property: 1217 Pine Park Rd. Cairo Ga 39828	<b>Customer:</b> Wiregrass Auction Group	Real Estate Professional:

#### **Comment Key or Definitions**

The following definitions of comment descriptions represent this inspection report. All comments by the inspector should be considered before purchasing this home. Any recommendations by the inspector to repair or replace suggests a second opinion or further inspection by a qualified contractor. All costs associated with further inspection fees and repair or replacement of item, component or unit should be considered before you purchase the property.

**Inspected (IN)** = I visually observed the item, component or unit and if no other comments were made then it appeared to be functioning as intended allowing for normal wear and tear.

**Not Inspected (NI)**= I did not inspect this item, component or unit and made no representations of whether or not it was functioning as intended and will state a reason for not inspecting.

**Not Present (NP)** = This item, component or unit is not in this home or building.

**Repair or Replace (RR)** = The item, component or unit is not functioning as intended, or needs further inspection by a qualified contractor. Items, components or units that can be repaired to satisfactory condition may not need replacement.

In Attendance:	Type of building:	Approximate age of building:
Vacant (inspector only)	Single Family (1 story)	Over 25 Years
Temperature:	Weather:	Ground/Soil surface condition:
Over 60	Clear	Dry
Pain in last 2 days	Badan Tasti	Mateu Tosti
Rain in last 3 days:	Radon Test:	Water Test:
No	No	No

#### 1. Roofing

The home inspector shall observe: Roof covering; Roof drainage systems; Flashings; Skylights, chimneys, and roof penetrations; and Signs of' leaks or abnormal condensation on building components. The home inspector shall: Describe the type of roof covering materials; and Report the methods used to observe the roofing. The home inspector is not required to: Walk on the roofing; or Observe attached accessories including but not limited to solar systems, antennae, and lightning arrestors.

		IN NI NP KK		Styles & Materials		
1.0	ROOF COVERINGS	Х				Viewed roof covering from: Walked roof
1.1	FLASHINGS	Х				Sky Light(s):
1.2	SKYLIGHTS, CHIMNEYS AND ROOF PENETRATIONS	Х				None
1.3	ROOF DRAINAGE SYSTEMS			Χ		Chimney (exterior):
		IN	NI	NP	RR	Vinyl siding

IN=Inspected, NI=Not Inspected, NP=Not Present, RR=Repair or Replace

#### Comments:

**1.2** The chimney has been closed off at the top with sheet metal and is considered inoperable. It should not be used until inspected for safety by a qualified chimney sweep. I did not inspect for operation.



1.2 Picture 1

The roof of the home was inspected and reported on with the above information. While the inspector makes every effort to find all areas of concern, some areas can go unnoticed. Roof coverings and skylights can appear to be leak proof during inspection and weather conditions. Our inspection makes an attempt to find a leak but sometimes cannot. Please be aware that the inspector has your best interest in mind. Any repair items mentioned in this report should be considered before purchase. It is recommended that qualified contractors be used in your further inspection or repair issues as it relates to the comments in this inspection report.

#### 2. Exterior

The home inspector shall observe: Wall cladding, flashings, and trim; Entryway doors and a representative number of windows; Garage door operators; Decks, balconies, stoops, steps, areaways, porches and applicable railings; Eaves, soffits, and fascias; and Vegetation, grading, drainage, driveways, patios, walkways, and retaining walls with respect to their effect on the condition of the building. The home inspector shall: Describe wall cladding materials; Operate all entryway doors and a representative number of windows; Operate garage doors manually or by using permanently installed controls for any garage door operator; Report whether or not any garage door operator will automatically reverse or stop when meeting reasonable resistance during closing; and Probe exterior wood components where deterioration is suspected. The home inspector is not required to observe: Storm windows, storm doors, screening, shutters, awnings, and similar seasonal accessories; Fences; Presence of safety glazing in doors and windows; Garage door operator remote control transmitters; Geological conditions; Soil conditions; Recreational facilities (including spas, saunas, steam baths, swimming pools, tennis courts, playground equipment, and other exercise, entertainment, or athletic facilities); Detached buildings or structures; or Presence or condition of buried fuel storage tanks. The home inspector is not required to: Move personal items, panels, furniture, equipment, plant life, soil, snow, ice or debris that obstructs access or visibility.

		IN	NI	NP	RR	Styles & Materials
2.0	WALL CLADDING FLASHING AND TRIM				Χ	Siding Style:
2.1	DOORS (Exterior)	Х				Lap Siding Material:
2.2	WINDOWS	Х				Vinyl
2.3	DECKS, BALCONIES, STOOPS, STEPS, AREAWAYS, PORCHES, PATIO/ COVER AND APPLICABLE RAILINGS	Х				<b>Driveway:</b> Gravel
2.4	VEGETATION, GRADING, DRAINAGE, DRIVEWAYS, PATIO FLOOR, WALKWAYS AND RETAINING WALLS (With respect to their effect on the condition of the building)				Х	
2.5	EAVES, SOFFITS AND FASCIAS	Х				

IN NI NP RR
IN=Inspected, NI=Not Inspected, NP=Not Present, RR=Repair or Replace

#### **Comments:**

**2.0** The Vinyl siding at the exterior in areas is damaged. A qualified person should repair or replace as



2.0 Picture 1

**2.4** There is a negative slope at the front of home and can cause or contribute to water intrusion or deterioration. I recommend correcting landscape to drain water away from home.



2.4 Picture 1



2.4 Picture 2

**2.5** The fascia at the rear of the home sags in areas, this may be due to settlement at the rear of the home. I am unable to inspect the rafters in this area. This is for your information.



2.5 Picture 1



2.5 Picture 2

The exterior of the home was inspected and reported on with the above information. While the inspector makes every effort to find all areas of concern, some areas can go unnoticed. Please be aware that the inspector has your best interest in mind. Any repair items mentioned in this report should be considered before purchase. It is recommended that qualified contractors be used in your further inspection or repair issues as it relates to the comments in this inspection report.

## 3. Garage

		IN	NI	NP	RR
3.0	GARAGE CEILINGS			Χ	
3.1	GARAGE WALLS (INCLUDING FIREWALL SEPARATION)			Χ	
3.2	GARAGE FLOOR			Χ	
3.3	GARAGE DOOR (S)			Χ	
3.4	OCCUPANT DOOR FROM GARAGE TO INSIDE HOME			Χ	
3.5	GARAGE DOOR OPERATORS (Report whether or not doors will reverse when met with resistance)			Х	

#### Styles & Materials

**Garage Door Type:** 

N/A

**Garage Door Material:** 

N/A

**Auto-opener Manufacturer:** 

N/A

**IN NI NP RR** 

IN=Inspected, NI=Not Inspected, NP=Not Present, RR=Repair or Replace

#### 4. Interiors

The home inspector shall observe: Walls, ceiling, and floors; Steps, stairways, balconies, and railings; Counters and a representative number of installed cabinets; and A representative number of doors and windows. The home inspector shall: Operate a representative number of windows and interior doors; and Report signs of abnormal or harmful water penetration into the building or signs of abnormal or harmful condensation on building components. The home inspector is not required to observe: Paint, wallpaper, and other finish treatments on the interior walls, ceilings, and floors; Carpeting; or Draperies, blinds, or other window treatments.

4.0	CEILINGS	Χ		
4.1	WALLS	Х		
4.2	FLOORS			Χ
4.3	STEPS, STAIRWAYS, BALCONIES AND RAILINGS	Х		
4.4	COUNTERS AND A REPRESENTATIVE NUMBER OF CABINETS	Х		
4.5	DOORS (REPRESENTATIVE NUMBER)	Х		
4.6	WINDOWS (REPRESENTATIVE NUMBER)	Х		

IN=Inspected, NI=Not Inspected, NP=Not Present, RR=Repair or Replace

**IN NI NP RR** 

IN NI NP RR Styles & Materials

**Ceiling Materials:** 

Sheetrock

**Wall Material:** 

Sheetrock

Floor Covering(s):

Hardwood T&G

**Interior Doors:** 

Hollow core

**Window Types:** 

**AGED** 

**Window Manufacturer:** 

UNKNOWN

Cabinetry:

Wood

**Countertop:** 

Laminate

#### **Comments:**

**4.2** (1) The Sub floor is weak and not supported from underneath at the Bedroom and Guest Bedroom. While this damage is cosmetic, the repair cost should be considered due to the amount of damage. A qualified person should repair or replace as needed.



4.2 Picture 1

(2) The Wood covering is curling around edges and is not impervious to water shows wet stains indicating moisture or intrusion did or still may occur at the Living Room. While this damage is cosmetic, the repair cost should be considered due to the amount of damage. A qualified person should repair or replace as needed A qualified contractor should inspect and repair as needed.



4.2 Picture 2

The interior of the home was inspected and reported on with the above information. While the inspector makes every effort to find all areas of concern, some areas can go unnoticed. The inspection did not involve moving furniture and inspecting behind furniture, area rugs or areas obstructed from view. Please be aware that the inspector has your best interest in mind. Any repair items mentioned in this report should be considered before purchase. It is recommended that qualified contractors be used in your further inspection or repair issues as it relates to the comments in this inspection report.

The Home Inspector shall observe structural components including foundations, floors, walls, columns or piers, ceilings and roof. The home inspector shall describe the type of Foundation, floor structure, wall structure, columns or piers, ceiling structure, roof structure. The home inspector shall: Probe structural components where deterioration is suspected; Enter under floor crawl spaces, basements, and attic spaces except when access is obstructed, when entry could damage the property, or when dangerous or adverse situations are suspected; Report the methods used to observe under floor crawl spaces and attics; and Report signs of abnormal or harmful water penetration into the building or signs of abnormal or harmful condensation on building components. The home inspector is not required to: Enter any area or perform any procedure that may damage the property or its components or be dangerous to or adversely effect the health of the home inspector or other persons.

5.0	FOUNDATIONS, BASEMENTS AND CRAWLSPACES (Report signs of abnormal or harmful water penetration into the building or signs of abnormal or harmful condensation on building components.)	Х		
5.1	WALLS (Structural)	Х		
5.2	COLUMNS OR PIERS			Χ
5.3	FLOORS (Structural)	Х		
5.4	CEILINGS (structural)		Х	
5.5	ROOF STRUCTURE AND ATTIC		Χ	

**IN NI NP RR** 

IN=Inspected, NI=Not Inspected, NP=Not Present, RR=Repair or Replace

#### IN NI NP RR Styles & Materials

**Foundation:** 

Masonry block

Method used to observe

**Crawlspace:** 

Crawled

**Wall Structure:** 

2 X 4 Wood

**Ceiling Structure:** 

Not visible

**Roof Structure:** 

Not visible

**Roof-Type:** 

Gable

Method used to observe

attic:


Inaccessible

#### **Comments:**

**5.2** There has been some additional piers added since the original construction. There was no footing or mortar between blocks added to these piers when applied.



5.2 Picture 1



5.2 Picture 2



5.2 Picture 3

**5.3** Sub-flooring is deteriorated from moisture absorption or water intrusion under the Guest Bedroom, Small bedroom and Hall Bath. Repairs are needed. A qualified licensed general contractor should inspect further and repair as needed. The sub-flooring underneath the Living room and Kitchen have been replaced in the past. This is for your information



5.3 Picture 1



5.3 Picture 2



5.3 Picture 3 Past repairs made to the sub-flooring

The structure of the home was inspected and reported on with the above information. While the inspector makes every effort to find all areas of concern, some areas can go unnoticed. Please be aware that the inspector has your best interest in mind. Any repair items mentioned in this report should be considered before purchase. It is recommended that qualified contractors be used in your further inspection or repair issues as it relates to the comments in this inspection report.

#### 6. Plumbing System

The home inspector shall observe: Interior water supply and distribution system, including: piping materials, supports, and insulation; fixtures and faucets; functional flow; leaks; and cross connections; Interior drain, waste, and vent system, including: traps; drain, waste, and vent piping; piping supports and pipe insulation; leaks; and functional drainage; Hot water systems including: water heating equipment; normal operating controls; automatic safety controls; and chimneys, flues, and vents; Fuel storage and distribution systems including: interior fuel storage equipment, supply piping, venting, and supports; leaks; and Sump pumps. The home inspector shall describe: Water supply and distribution piping materials; Drain, waste, and vent piping materials; Water heating equipment; and Location of main water supply shutoff device. The home inspector shall operate all plumbing fixtures, including their faucets and all exterior faucets attached to the house, except where the flow end of the faucet is connected to an appliance. The home inspector is not required to: State the effectiveness of anti-siphon devices; Determine whether water supply and waste disposal systems are public or private; Operate automatic safety controls; Operate any valve except water closet flush valves, fixture faucets, and hose faucets; Observe: Water conditioning systems; Fire and lawn sprinkler systems; On-site water supply quantity and quality; On-site waste disposal systems; Foundation irrigation systems; Spas, except as to functional flow and functional drainage; Swimming pools; Solar water heating equipment; or Observe the system for proper sizing, design, or use of proper materials.

6.0	PLUMBING DRAIN, WASTE AND VENT SYSTEMS	Х		
6.1	PLUMBING WATER SUPPLY AND DISTRIBUTION SYSTEMS AND FIXTURES	Х		
6.2	HOT WATER SYSTEMS, CONTROLS, CHIMNEYS, FLUES AND VENTS	Х		
6.3	MAIN WATER SHUT-OFF DEVICE (Describe location)	Х		
	FUEL STORAGE AND DISTRIBUTION SYSTEMS (Interior fuel storage, piping, venting, supports, leaks)		X	
6.5	MAIN FUEL SHUT OFF (Describe Location)		Χ	
6.6	SUMP PUMP		Х	

IN NI NP RR

#### IN NI NP RR Styles & Materials

**Water Source:** 

Well

**Water Filters:** 

(We do not inspect filtration systems)

Plumbing Water Supply (into home):

**PVC** 

Plumbing Water Distribution (inside home):

PVC

Washer Drain Size:

2" Diameter

**Plumbing Waste:** 

PVC

**Water Heater Power Source:** 

Electric

**Water Heater Capacity:** 

50 Gallon (2-3 people)

Manufacturer:

AGED

IN=Inspected, NI=Not Inspected, NP=Not Present, RR=Repair or Replace

**Comments:** 

#### **6.0** The water was not on at the time of the inspection.



6.0 Picture 1

The plumbing in the home was inspected and reported on with the above information. While the inspector makes every effort to find all areas of concern, some areas can go unnoticed. Washing machine drain line for example cannot be checked for leaks or the ability to handle the volume during drain cycle. Older homes with galvanized supply lines or cast iron drain lines can be obstructed and barely working during an inspection but then fails under heavy use. If the water is turned off or not used for periods of time (like a vacant home waiting for closing) rust or deposits within the pipes can further clog the piping system. Please be aware that the inspector has your best interest in mind. Any repair items mentioned in this report should be considered before purchase. It is recommended that qualified contractors be used in your further inspection or repair issues as it relates to the comments in this inspection report.

#### 7. Electrical System

The home inspector shall observe: Service entrance conductors; Service equipment, grounding equipment, main over current device, and main and distribution panels; Amperage and voltage ratings of the service; Branch circuit conductors, their over current devices, and the compatibility of their ampacities and voltages; The operation of a representative number of installed ceiling fans, lighting fixtures, switches and receptacles located inside the house, garage, and on the dwelling's exterior walls; The polarity and grounding of all receptacles within six feet of interior plumbing fixtures, and all receptacles in the garage or carport, and on the exterior of inspected structures; The operation of ground fault circuit interrupters; and Smoke detectors. The home inspector shall describe: Service amperage and voltage; Service entry conductor materials; Service type as being overhead or underground; and Location of main and distribution panels. The home inspector shall report any observed aluminum branch circuit wiring. The home inspector shall report on presence or absence of smoke detectors, and operate their test function, if accessible, except when detectors are part of a central system. The home inspector is not required to: Insert any tool, probe, or testing device inside the panels; Test or operate any over current device except ground fault circuit interrupters; Dismantle any electrical device or control other than to remove the covers of the main and auxiliary distribution panels; or Observe: Low voltage systems; Security system devices, heat detectors, or carbon monoxide detectors; Telephone, security, cable TV, intercoms, or other ancillary wiring that is not a part of the primary electrical distribution system; or Builtin vacuum equipment.

		IN	NI	NP	RR	Styles & Materials
7.0	SERVICE ENTRANCE CONDUCTORS		Χ			Electrical Service Conductors:
7.1	SERVICE AND GROUNDING EQUIPMENT, MAIN OVERCURRENT DEVICE, MAIN AND DISTRIBUTION PANELS		Х			Overhead service  Panel capacity:
7.2	BRANCH CIRCUIT CONDUCTORS, OVERCURRENT DEVICES AND COMPATIBILITY OF THEIR AMPERAGE AND VOLTAGE		X			200 AMP Panel Type:
7.3	CONNECTED DEVICES AND FIXTURES (Observed from a representative number operation of ceiling fans, lighting fixtures, switches and receptacles located inside the house, garage, and on the dwelling's exterior walls)		Х			Circuit breakers  Electric Panel Manufacturer  Unknown
	POLARITY AND GROUNDING OF RECEPTACLES WITHIN 6 FEET OF INTERIOR PLUMBING FIXTURES, AND ALL RECEPTACLES IN GARAGE, CARPORT, EXTERIOR WALLS OF INSPECTED STRUCTURE		Х			Branch wire 15 and 20 AMP: Copper Wiring Methods:
7.5	OPERATION OF GFCI (GROUND FAULT CIRCUIT INTERRUPTERS)		Χ			Romex
7.6	LOCATION OF MAIN AND DISTRIBUTION PANELS		Χ			
7.7	SMOKE DETECTORS		Χ			
7.8	CARBON MONOXIDE DETECTORS		Χ			

IN NI NP RR

IN AU AID DD Styles & Materials

IN=Inspected, NI=Not Inspected, NP=Not Present, RR=Repair or Replace

#### **Comments:**

#### 7.8 The Electrical System was not on at the time of the inspection.

The electrical system of the home was inspected and reported on with the above information. While the inspector makes every effort to find all areas of concern, some areas can go unnoticed. Outlets were not removed and the inspection was only visual. Any outlet not accessible (behind the refrigerator for example) was not inspected or accessible. Please be aware that the inspector has your best interest in mind. Any repair items mentioned in this report should be considered before purchase. It is recommended that qualified contractors be used in your further inspection or repair issues as it relates to the comments in this inspection report.

#### 8. Heating / Central Air Conditioning

The home inspector shall observe permanently installed heating and cooling systems including: Heating equipment; Cooling Equipment that is central to home; Normal operating controls; Automatic safety controls; Chimneys, flues, and vents, where readily visible; Solid fuel heating devices; Heat distribution systems including fans, pumps, ducts and piping, with supports, insulation, air filters, registers, radiators, fan coil units, convectors; and the presence of an installed heat source in each room. The home inspector shall describe: Energy source; and Heating equipment and distribution type. The home inspector shall operate the systems using normal operating controls. The home inspector shall open readily openable access panels provided by the manufacturer or installer for routine homeowner maintenance. The home inspector is not required to: Operate heating systems when weather conditions or other circumstances may cause equipment damage; Operate automatic safety controls; Ignite or extinguish solid fuel fires; or Observe: The interior of flues; Fireplace insert flue connections; Humidifiers; Electronic air filters; or The uniformity or adequacy of heat supply to the various rooms.

8.0	HEATING EQUIPMENT	X	
8.1	NORMAL OPERATING CONTROLS	Х	
8.2	AUTOMATIC SAFETY CONTROLS	Х	
8.3	DISTRIBUTION SYSTEMS (including fans, pumps, ducts and piping, with supports, insulation, air filters, registers, radiators, fan coil units and convectors)	Х	
8.4	PRESENCE OF INSTALLED HEAT SOURCE IN EACH ROOM	Х	
8.5	CHIMNEYS, FLUES AND VENTS (for fireplaces, gas water heaters or heat systems)	Х	
8.6	SOLID FUEL HEATING DEVICES (Fireplaces, Woodstove)	X	
8.7	GAS/LP FIRELOGS AND FIREPLACES	Х	
8.8	COOLING AND AIR HANDLER EQUIPMENT	X	
8.9	NORMAL OPERATING CONTROLS	X	
8.10	PRESENCE OF INSTALLED COOLING SOURCE IN EACH ROOM	Х	

IN=Inspected, NI=Not Inspected, NP=Not Present, RR=Repair or Replace

IN NI NP RR Styles & Materials

**Heat Type:** 

Heat Pump Forced Air (also provides cool air)

**Energy Source:** 

Electric

Number of Heat Systems (excluding wood):

One

**Heat System Brand:** 

AGED

**Ductwork:** 

Insulated

Types of Fireplaces:

Sealed off

**Operable Fireplaces:** 

None

IN NI NP RR Number of Woodstoves:

None

**Cooling Equipment Type:** 

Air conditioner unit

**Cooling Equipment Energy** 

Source:

Electricity

**Central Air Manufacturer:** 

UNKNOWN

**Number of AC Only Units:** 

One

The heating and cooling system of this home was inspected and reported on with the above information. While the inspector makes every effort to find all areas of concern, some areas can go unnoticed. The inspection is not meant to be technically exhaustive. The inspection does not involve removal and inspection behind service door or dismantling that would otherwise reveal something only a licensed heat contractor would discover. Please be aware that the inspector has your best interest in mind. Any repair items mentioned in this report should be considered before purchase. It is recommended that qualified contractors be used in your further inspection or repair issues as it relates to the comments in this inspection report.

#### 9. Insulation and Ventilation

The home inspector shall observe: Insulation and vapor retarders in unfinished spaces; Ventilation of attics and foundation areas; Kitchen, bathroom, and laundry venting systems; and the operation of any readily accessible attic ventilation fan, and, when temperature permits, the operation of any readily accessible thermostatic control. The home inspector shall describe: Insulation in unfinished spaces; and Absence of insulation in unfinished space at conditioned surfaces. The home inspector shall: Move insulation where readily visible evidence indicates the need to do so; and Move insulation where chimneys penetrate roofs, where plumbing drain/ waste pipes penetrate floors, adjacent to earth filled stoops or porches, and at exterior doors. The home inspector is not required to report on: Concealed insulation and vapor retarders; or Venting equipment that is integral with household appliances.

		IN	RR	Styles & Materials		
9.0	INSULATION IN ATTIC		Х			Attic Insulation: Unknown
9.1	INSULATION UNDER FLOOR SYSTEM				Х	Exhaust Fans:
9.2	VAPOR RETARDERS (ON GROUND IN CRAWLSPACE OR BASEMENT)			Χ		Fan only
9.3	VENTILATION OF ATTIC AND FOUNDATION AREAS		Х			Dryer Power Source:
9.4	VENTING SYSTEMS (Kitchens, baths and laundry)		Х			220 Electric
9.5	VENTILATION FANS AND THERMOSTATIC CONTROLS (ATTIC)		Х			Dryer Vent:
		Flexible Vinyl				

IN=Inspected, NI=Not Inspected, NP=Not Present, RR=Repair or Replace

#### Comments:

**9.1** The insulation is missing and hanging loose in the crawlspace in areas. . A qualified person should repair or replace as needed.

The insulation and ventilation of the home was inspected and reported on with the above information. While the inspector makes every effort to find all areas of concern, some areas can go unnoticed. Venting of exhaust fans or clothes dryer cannot be fully inspected and bends or obstructions can occur without being accessible or visible (behind wall and ceiling coverings). Only insulation that is visible was inspected. Please be aware that the inspector has your best interest in mind. Any repair items mentioned in this report should be considered before purchase. It is recommended that qualified contractors be used in your further inspection or repair issues as it relates to the comments in this inspection report.

#### 10. Built-In Kitchen Appliances

The home inspector shall observe and operate the basic functions of the following kitchen appliances: Permanently installed dishwasher, through its normal cycle; Range, cook top, and permanently installed oven; Trash compactor; Garbage disposal; Ventilation equipment or range hood; and Permanently installed microwave oven. The home inspector is not required to observe: Clocks, timers, self-cleaning oven function, or thermostats for calibration or automatic operation; Non built-in appliances; or Refrigeration units. The home inspector is not required to operate: Appliances in use; or Any appliance that is shut down or otherwise inoperable.

		IN	NI	NP	RR	
10.0	DISHWASHER		Χ			İ
10.1	RANGES/OVENS/COOKTOPS		Χ			l
10.2	RANGE HOOD		Χ			İ
10.3	TRASH COMPACTOR			Χ		İ
10.4	FOOD WASTE DISPOSER			Χ		İ
10.5	MICROWAVE COOKING EQUIPMENT			Χ		l

Styles & Materials
Disposer Brand:

NONE

IN NI NP RR

IN=Inspected, NI=Not Inspected, NP=Not Present, RR=Repair or Replace

The built-in appliances of the home were inspected and reported on with the above information. While the inspector makes every effort to find all areas of concern, some areas can go unnoticed. Please be aware that the inspector has your best interest in mind. Any repair items mentioned in this report should be considered before purchase. It is recommended that qualified contractors be used in your further inspection or repair issues as it relates to the comments in this inspection report.

Prepared Using HomeGauge http://www.HomeGauge.com : Licensed To E House' Home Inspections

## **General Summary**



#### **South Georgia Home Inspections**

5355 Salem Rd Boston Ga 31626

#### Customer

Wiregrass Auction Group

#### **Address**

1217 Pine Park Rd. Cairo Ga 39828

The following items or discoveries indicate that these systems or components **do not function as intended** or **adversely affects the habitability of the dwelling;** or **warrants further investigation by a specialist,** or **requires subsequent observation.** This summary shall not contain recommendations for routine upkeep of a system or component to keep it in proper functioning condition or recommendations to upgrade or enhance the function or efficiency of the home. This Summary is not the entire report. The complete report may include additional information of concern to the customer. It is recommended that the customer read the complete report.

#### 2. Exterior

#### 2.0 WALL CLADDING FLASHING AND TRIM

#### **Repair or Replace**

The Vinyl siding at the exterior in areas is damaged. A qualified person should repair or replace as needed.

#### 2. Exterior



2.0 Picture 1


# 2.4 VEGETATION, GRADING, DRAINAGE, DRIVEWAYS, PATIO FLOOR, WALKWAYS AND RETAINING WALLS (With respect to their effect on the condition of the building) Repair or Replace

There is a negative slope at the front of home and can cause or contribute to water intrusion or deterioration. I recommend correcting landscape to drain water away from home.



2.4 Picture 1

#### 2. Exterior



2.4 Picture 2

#### 4. Interiors

#### 4.2 FLOORS

#### **Repair or Replace**

(1) The Sub floor is weak and not supported from underneath at the Bedroom and Guest Bedroom. While this damage is cosmetic, the repair cost should be considered due to the amount of damage. A qualified person should repair or replace as needed.



4.2 Picture 1

(2) The Wood covering is curling around edges and is not impervious to water shows wet stains indicating moisture or intrusion did or still may occur at the Living Room. While this damage is cosmetic, the repair cost should be considered due to the amount of damage. A qualified person should repair or replace as needed A qualified contractor should inspect and repair as needed.

#### 4. Interiors



4.2 Picture 2

#### **5. Structural Components**


#### 5.2 COLUMNS OR PIERS

#### **Repair or Replace**

There has been some additional piers added since the original construction. There was no footing or mortar between blocks added to these piers when applied.



5.2 Picture 1



5.2 Picture 2



5.2 Picture 3

#### 9. Insulation and Ventilation

#### 9.1 INSULATION UNDER FLOOR SYSTEM

#### **Repair or Replace**

The insulation is missing and hanging loose in the crawlspace in areas. . A qualified person should repair or replace as needed.

Home inspectors are not required to report on the following: Life expectancy of any component or system; The causes of the need for a repair; The methods, materials, and costs of corrections; The suitability of the property for any specialized use; Compliance or non-compliance with codes, ordinances, statutes, regulatory requirements or restrictions; The market value of the property or its marketability; The advisability or inadvisability of purchase of the property; Any component or system that was not observed; The presence or absence of pests such as wood damaging organisms, rodents, or insects; or Cosmetic items, underground items, or items not permanently installed. Home inspectors are not required to: Offer warranties or guarantees of any kind; Calculate the strength, adequacy, or efficiency of any system or component; Enter any area or perform any procedure that may damage the property or its components or be dangerous to the home inspector or other persons; Operate any system or component that is shut down or otherwise inoperable; Operate any system or component that does not respond to normal operating controls; Disturb insulation, move personal items, panels, furniture, equipment, plant life, soil, snow, ice, or debris that obstructs access or visibility; Determine the presence or absence of any suspected adverse environmental condition or hazardous substance, including but not limited to mold, toxins, carcinogens, noise, contaminants

in the building or in soil, water, and air; Determine the effectiveness of any system installed to control or remove suspected hazardous substances; Predict future condition, including but not limited to failure of components; Since this report is provided for the specific benefit of the customer(s), secondary readers of this information should hire a licensed inspector to perform an inspection to meet their specific needs and to obtain current information concerning this property.

Prepared Using HomeGauge <a href="http://www.HomeGauge.com">http://www.HomeGauge.com</a> : Licensed To E House' Home Inspections



#### **INVOICE**

South Georgia Home Inspections 5355 Salem Rd Boston Ga 31626 Inspected By: Eric House

**Inspection Date:** 3/12/2025 **Report ID:** 

Customer Info:	Inspection Property:
Wiregrass Auction Group	1217 Pine Park Rd.
	Cairo Ga 39828
Customer's Real Estate Professional:	

#### **Inspection Fee:**

Service Price Amount Sub-Total

Tax \$350.00
Total Price \$0.00

Payment Method: Payment Status:

Note:

## **Inspection Agreement**

This inspection was performed in accordance with and under the terms of a Pre-Inspection Agreement. The agreement was signed and agreed upon before the preparation of this report and a signed copy of the agreement is available upon request. An unsigned copy of the agreement may be attached to this report for your information or it may also be available on the company web site.