

HOW TO REGISTER

Follow these simple steps to register and bid on our online auction:

Go to www.tirhani.co.za



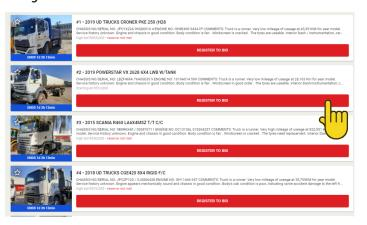
Click on "your auction of interest"



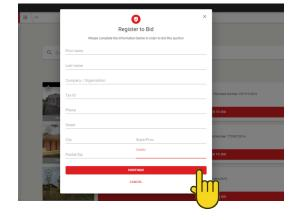


VIEW MORE INFORMATION

Register for the auction




4 Register, Complete & Submit



- Download the bidder participation form. Complete and submit.
- To be granted access, email the following to auction@tirhani.co.za:
 - Copy of your ID
 - Proof of residence (not older than 3 months)
 - Proof of payment (Registration deposit R10 000.00)
 - * Once all the above have been verified, you will receive a notification stating you have been granted access.







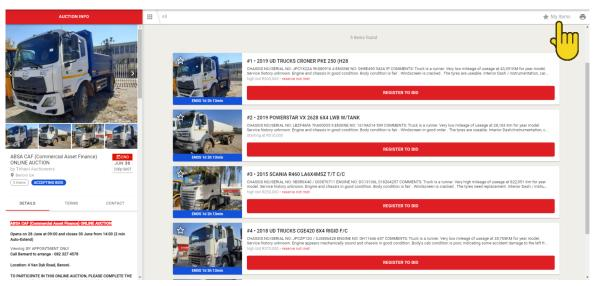
CREATING YOUR BASKET LIST

You can use the "favourite list" to create a basket of the assets you are interested in and keep track of.

Click on the star tab




Select "My items" to only view assets you are interested in.





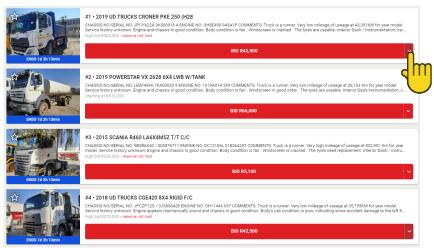




AUTOMATED BIDDING

Once you have been successfully approved to bid on auction. We have created various bidding features to assist you.

1 Select the drop down box.



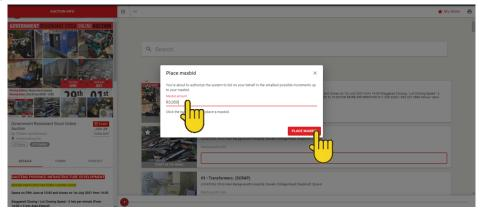
Selecting the drop down box will present you with 3 options:

Bid - Manually place a bid (current or asking price)

Bid a specific amount - Enter a custom bid (Please note: Inserting a bid here will automatically update the current bid, regardless whether the reserve price has been achieved).

Create Maxbid - Allows the system to bid up to your maxbid

Insert your amount and select Maxbid




If the bidding goes beyond the set max bid, the bidder will be required to either place manual bids or alternatively reset the max bid to a higher nominated price.

* **Please note:** If you place bids on more than one asset, on conclusion of the auction, if you are the successful bidder on multiple assets, you will be liable and invoiced on all assets won. **No exceptions.**



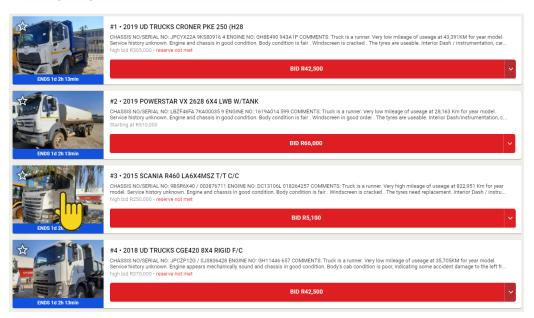




VIEW ASSETS & PLAY VIDEOS

When interested in a particular asset, you can enlarge the images or play the video of that particular asset.

• Click on the image to get more information.



2 Enlarge images or watch the video by clicking on the asset.

