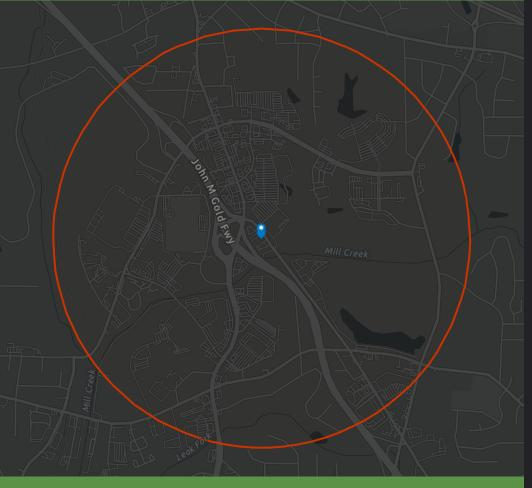
DEMOGRAPHIC PROFILE

Absolute Auction





Source: This infographic contains data provided by Esri (2023, 2028).

© 2023 Esri

EDUCATION



No High School Diploma



39.1% High School Graduate



26.0% Some College/


> Associate's Degree



21.1% Bachelor's/Grad/

Prof Degree

EMPLOYMENT



KEY FACTS



INCOME



\$37,979

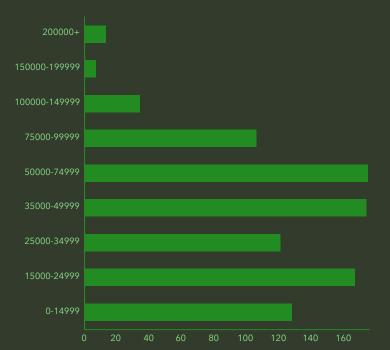


\$21,853



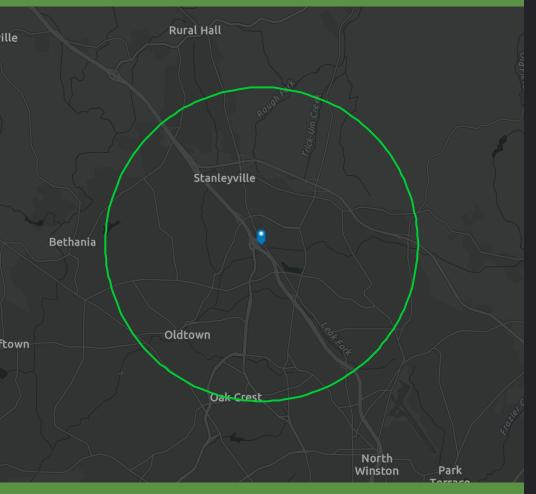
\$13,957





DEMOGRAPHIC PROFILE

Absolute Auction





Source: This infographic contains data provided by Esri (2023, 2028).

© 2023 Esri

EDUCATION



No High School Diploma



31.6% High School Graduate



31.2% Some College/

> Associate's Degree



24.0% Bachelor's/Grad/ Prof Degree

EMPLOYMENT



KEY FACTS

38,715 33.8 Median Age Population

16,103 Households

\$37,719

Median Disposable Income

INCOME



\$43,758



\$26,015

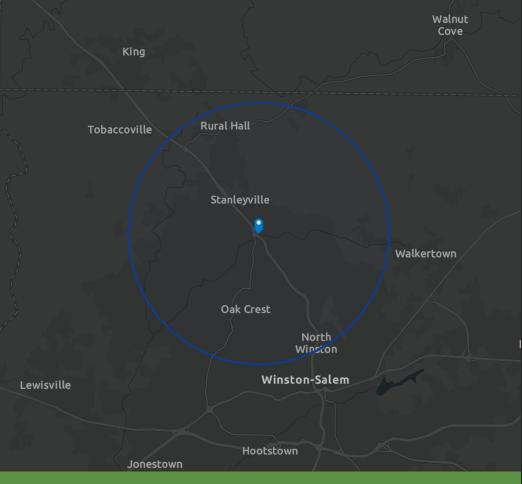


\$23,126



DEMOGRAPHIC PROFILE

Absolute Auction





Source: This infographic contains data provided by Esri (2023, 2028).

© 2023 Esri

EDUCATION



Households

No High School Diploma



27.8% High School Graduate



27.5% Some College/

> Associate's Degree



32.7% Bachelor's/Grad/

Prof Degree

EMPLOYMENT



KEY FACTS

92,350 36.4 Population Median Age \$44,004 36,463

Median Disposable Income

INCOME



\$52,740



\$31,733



\$77,437



