# **Property Summary Report**

# 1801 Park Ave

Richmond, VA 23220 - Near West End Ret Submarket





#### **BUILDING**

Type:	Retail
Subtype:	Freestanding
Year Built:	1910
GLA:	25,000 SF
Floors:	3
Typical Floor:	8,333 SF

#### **LAND**

Land Area:	0.35 AC			
Parcel	W000-0818-010			

# **EXPENSES PER SF**

Taxes: \$0.80 (2008)
----------------------

#### **LEASING**

Available Spaces: No Spaces Currently Available

#### **TRAFFIC & FRONTAGE**

Traffic Volume: 17,302 on Monument Ave & N Allen Ave (2012)

5,580 on N Meadow St (2016)

Made with TrafficMetrix® Products

### **TRANSPORTATION**

Airport:	21 minute drive to Richmond International Airport

Walk Score ®: Very Walkable (89)
Transit Score ®: Minimal Transit (0)

### PROPERTY CONTACTS

True Owner: Love Temple Church of God in Christ Recorded Owner: Love Temple Church Of


#### **MARKET CONDITIONS**

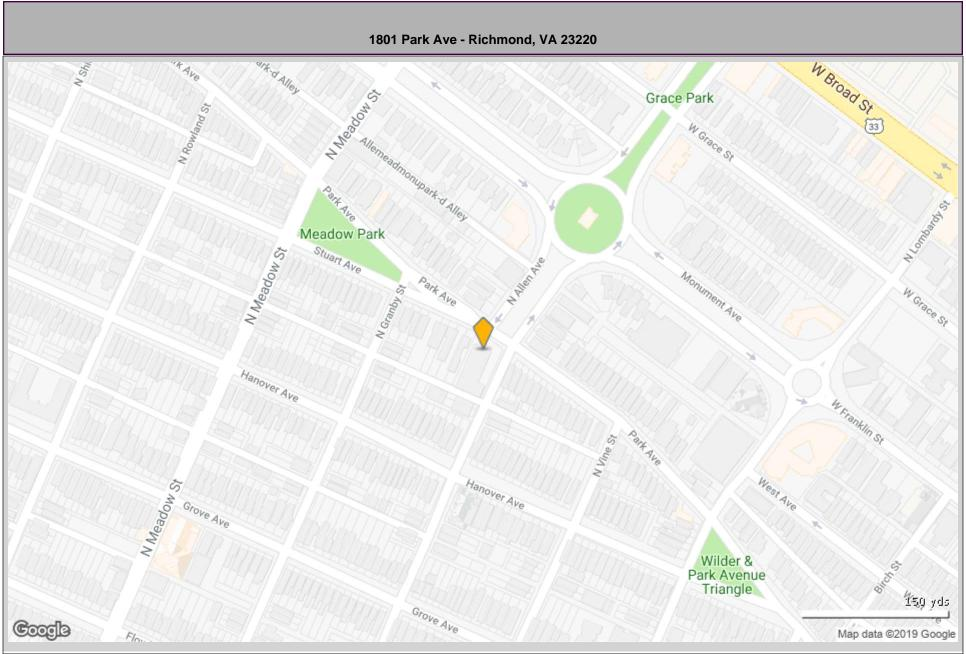
Vacancy Rates	Current	YOY	
Current Building	0.0%	<b>↔</b>	0.0%
Submarket 2-4 Star	2.4%	<b>A</b>	0.2%
Market Overall	4.7%	<b>\</b>	-0.4%

Submarket Leasing Activity	Current	YOY	
12 Mo. Leased SF	73,159	*	52.6%
Months On Market	4.3	*	0.7 mo

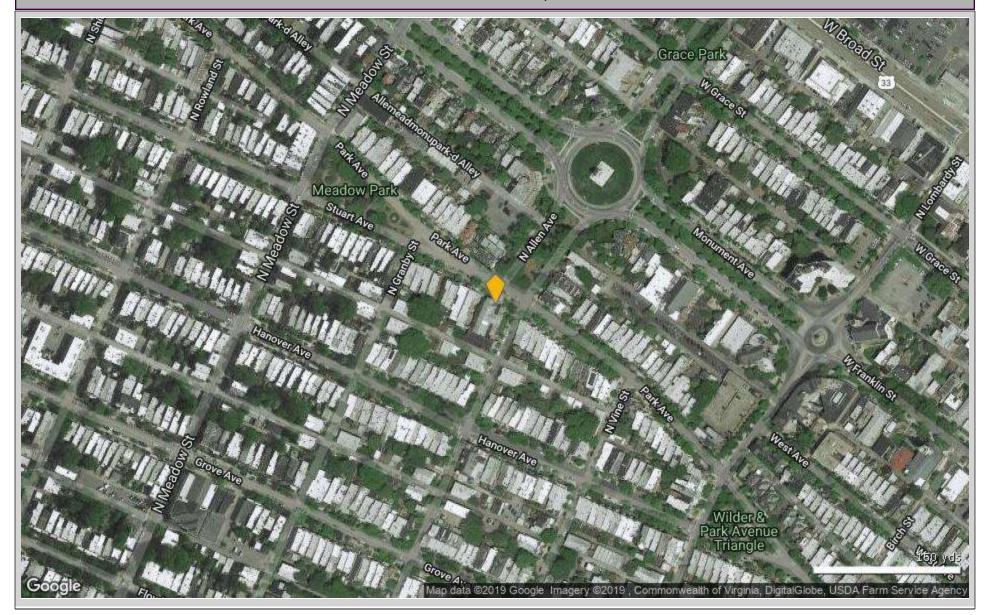
NNN Asking Rents Per SF	Current	YOY	
Submarket 2-4 Star	\$18.45	<b>A</b>	0.3%
Market Overall	\$17.17	<b>A</b>	1.5%

Submarket Sales Activity	Current	YOY	
12 Mo. Sales Volume (Mil.)	\$18.5	*	-34.3%
12 Mo. Price Per SF	\$147	<b>A</b>	1.7%





# 1801 Park Ave - Richmond, VA 23220





# 1801 Park Ave Richmond, VA 23220

Building Size: 3 Stories

25,000 SF Total Rentable Building Size

Building Status: Existing Freestanding Building Built in 1910

Space Available: 25,000 SF

Max Contig: 25,000 SF

Smallest Space: 25,000 SF

Rental Rate: For Sale Only

Ceiling Height: -

Column Spacing: -

Sprinkler: -

Drive-In Bays: -

Loading Docks: -

Power: -

Building Expense: 2008 Tax @ \$0.80/sf

Utilities: -

Features/Parking: -

# 1801 Park Ave



Location: Northwest Ret Cluster

**Near West End Ret Submarket** 

Richmond City County Richmond, VA 23220

Developer: - Management: -

Recorded Owner: Love Temple Church Of

Expenses: 2008 Tax @ \$0.80/sf

Parcel Number: W000-0818-010

Parking: -

Building Type: Retail/Freestanding
Bldg Status: Built 1910

Bldg Status: Built 1910
Building Size: 25,000 SF
Typical Floor Size: 8,333 SF
Stories: 3
Land Area: 0.35 AC
Total Avail: 25,000 SF

% Leased: 100%
Total Spaces Avail: 1

Smallest Space: 25,000 SF Bldg Vacant: -

